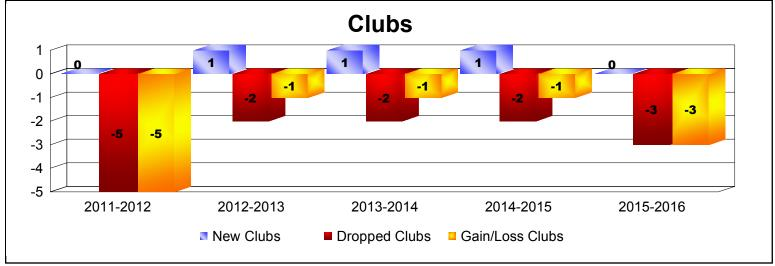
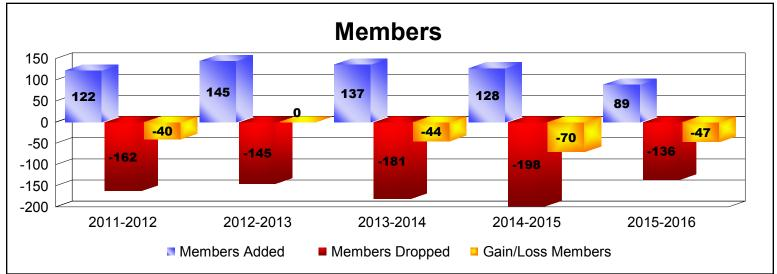
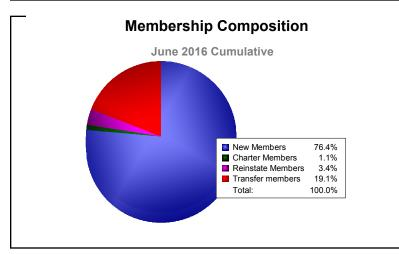
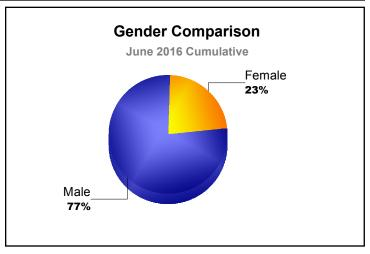
District 103IE As of June 2016 Cumulative

Year	New Clubs	Dropped Clubs	Gain/ Loss Clubs	New Members	Charter Members	Reinstate Members	Transfer Members	Total Member Added	Total Members Dropped	Gain/ Loss Members
2011-2012	0	-5	-5	90	0	5	27	122	-162	-40
2012-2013	1	-2	-1	95	20	4	26	145	-145	0
2013-2014	1	-2	-1	89	20	1	27	137	-181	-44
2014-2015	1	-2	-1	81	20	12	15	128	-198	-70
2015-2016	0	-3	-3	68	1	3	17	89	-136	-47
Average	1	-3	-2	85	12	5	22	124	-164	-40









MBR0065 Page 1 of 1 9/15/2016 10:42:21AM